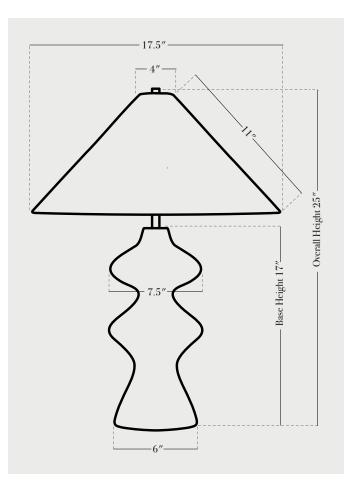

Х

Pollux 25 inches



PRODUCT SPECIFICATIONS

BASE FINISHES stone, anthracite, lapis, terrasig, chestnut, ivy





BASE DETAILS glazed ceramic, 15 - 20 lbs. depending on size

SHADE DETAILS wax paper

METAL DETAILING unfinished brass

SWITCH TYPE socket dial (switch on socket)

RECOMMENDED WATTAGE 60 watts incandescent or LED equivalent

PRODUCTION LEAD TIME 8-10 weeks single 10-12 weeks multiple

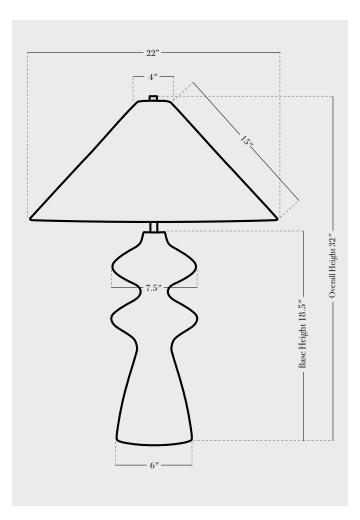
NOTES

1. This item is handmade, and may exhibit variability within the same piece. We do our best to maintain a consistent product, but honor the handmade craftsmanship. Dimensions may vary within an inch.

2. UL Certification available upon request.

Х

Pollux 32 inches



PRODUCT SPECIFICATIONS

BASE FINISHES stone, anthracite, lapis, terrasig, chestnut, ivy





BASE DETAILS glazed ceramic, 15 - 20 lbs. depending on size

SHADE DETAILS wax paper

METAL DETAILING unfinished brass

SWITCH TYPE socket dial (switch on socket)

RECOMMENDED WATTAGE 60 watts incandescent or LED equivalent

PRODUCTION LEAD TIME 8-10 weeks single 10-12 weeks multiple

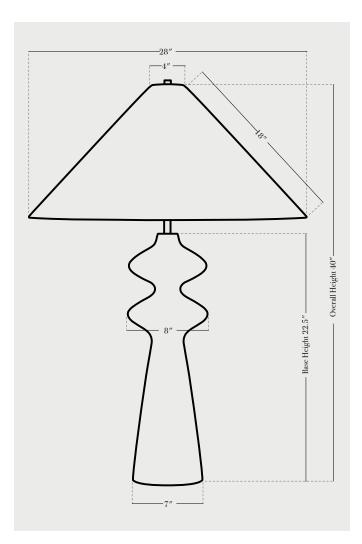
NOTES

1. This item is handmade, and may exhibit variability within the same piece. We do our best to maintain a consistent product, but honor the handmade craftsmanship. Dimensions may vary within an inch.

2. UL Certification available upon request.

Х

Pollux 40 inches



PRODUCT SPECIFICATIONS

BASE FINISHES stone, anthracite, lapis, terrasig, chestnut, ivy



BASE DETAILS

glazed ceramic, 15 - 20 lbs. depending on size

SHADE DETAILS wax paper

METAL DETAILING unfinished brass

SWITCH TYPE socket dial (switch on socket)

RECOMMENDED WATTAGE 60 watts incandescent or LED equivalent

PRODUCTION LEAD TIME 8-10 weeks single 10-12 weeks multiple

NOTES

1. This item is handmade, and may exhibit variability within the same piece. We do our best to maintain a consistent product, but honor the handmade craftsmanship. Dimensions may vary within an inch.

2. UL Certification available upon request.